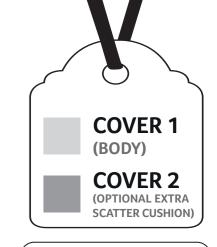


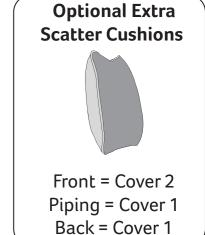
Ted Collection

TED COVER GUIDE: STANDARD BACK ONLY

Please use this guide when ordering the following pieces to clarify cover options.



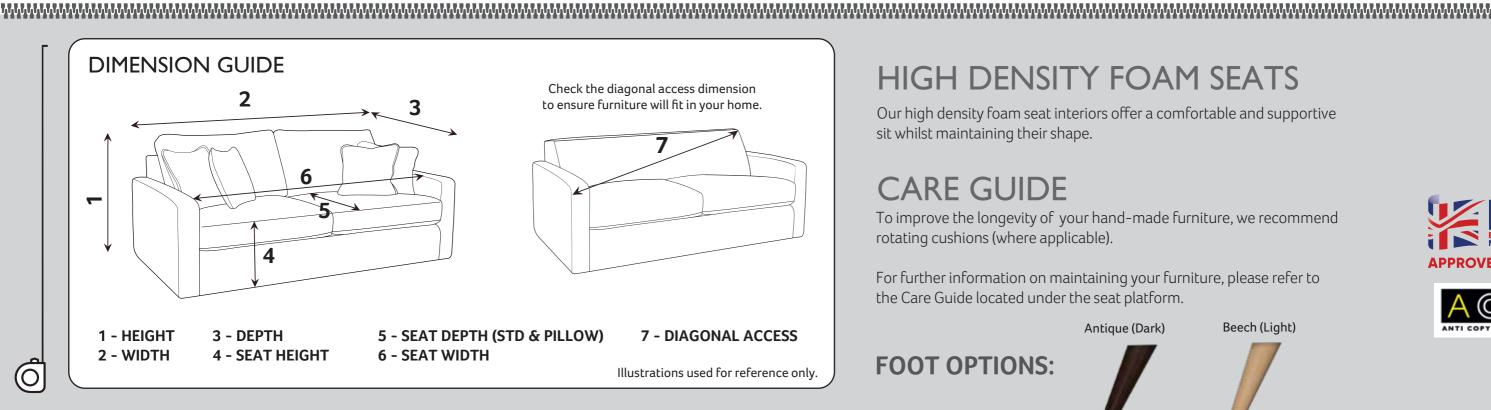




TED DIMENSIONS (CM)

AVAILABLE PIECES	HEIGHT 1	WIDTH 2	DEPTH 3	SEAT HEIGHT 4	SEAT DEPTH 5	SEAT WIDTH 6	ACCESS DIAGONAL 7	WEIGHT (KG)
MEDIUM SOFA	91	174	90	46	49	149	193	38
SMALL SOFA	91	143	90	46	49	118	165	33
ARM CHAIR	91	86	90	46	49	60	120	24
ACCENT PIECES								
STORAGE FOOTSTOOL	43	61	50	N/A	N/A	N/A	75	12.5

- * Hardwood & composite board frame.
- * Dowelled, screwed, glued & stapled joinery.
- * Serpentine seat springs & silent wire.
- * Superloop back springs.



HIGH DENSITY FOAM SEATS

Our high density foam seat interiors offer a comfortable and supportive sit whilst maintaining their shape.

CARE GUIDE

To improve the longevity of your hand-made furniture, we recommend rotating cushions (where applicable).

For further information on maintaining your furniture, please refer to the Care Guide located under the seat platform.

Antique (Dark)

Beech (Light)











